HUGO BOSS



HUGO BOSS has been impacted by some profound changes in the industry

- Premium and luxury apparel markets have weakened in all regions
- Global price transparency
 has rendered large price imbalances unsustainable
- Changing customer behavior requires adjustments to the route to market
- Growing importance of e-commerce provides challenges and opportunities





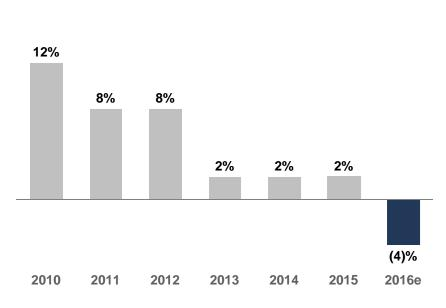


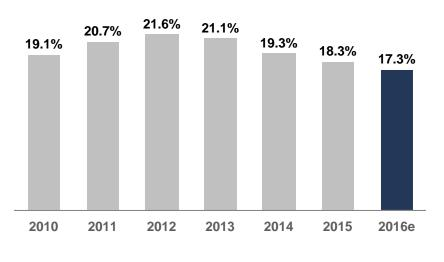


These changes have affected financial performance across the market...

Luxury apparel market growth¹ (fx-adjusted)

Mean adjusted EBITDA margin in premium and luxury apparel & footwear peer group²

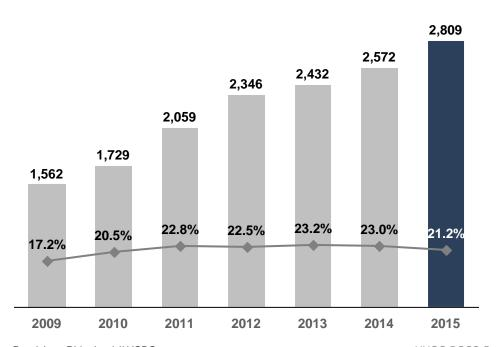


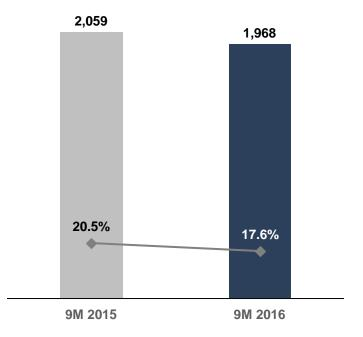


¹ Source: Bain & Altagamma ² Peers include Brunello Cucinelli, Burberry, Ralph Lauren, Prada, PVH, Ted Baker and Tod's. Source: Bloomberg

...and the Group's financial performance has also deteriorated

Sales (in EUR million), adj. EBITDA margin (in %)





In addition to these industry pressures HUGO BOSS faces four key challenges

Current brand positioning is unclear

Go-to-market approaches differ by market

Current business model neglects the potential of digital

Organizational inertia affects the speed of decision-making and key operational processes

HUGO BOSS has taken immediate actions



- Cost savings
- Reduced operating expense growth and investments significantly
- 2 Consolidation of store network
 Initiated program to close unprofitable stores
- Restructuring of US wholesale business
 Discontinued distribution formats not in line with brand positioning
- 4 Global price harmonization
 Aligned global price levels more closely
- Digitization of business model
 Insourced online fulfillment, redesigned online store and launched mobile app

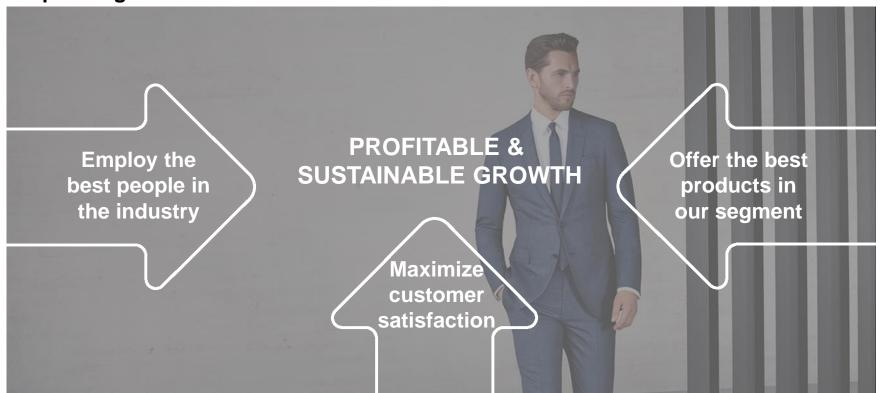
Overall objective



Vision



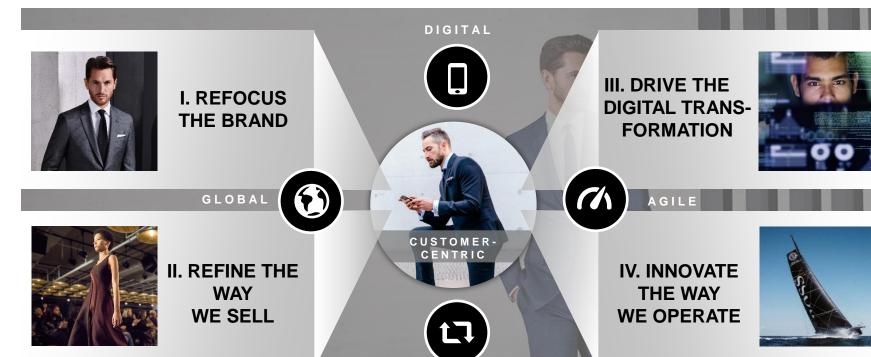
Corporate goals



Strategic and operational framework



Fields of action



SUSTAINABLE



What has made our current brand positioning unclear?



From a product & distribution-led brand portfolio to a customer-centric approach

Fashion level

A large variety of customers with different expectations, needs and shopping behavior

Extravagant

Edgy

Fashionable

Modern

Classic



Occasion

Formal

Business

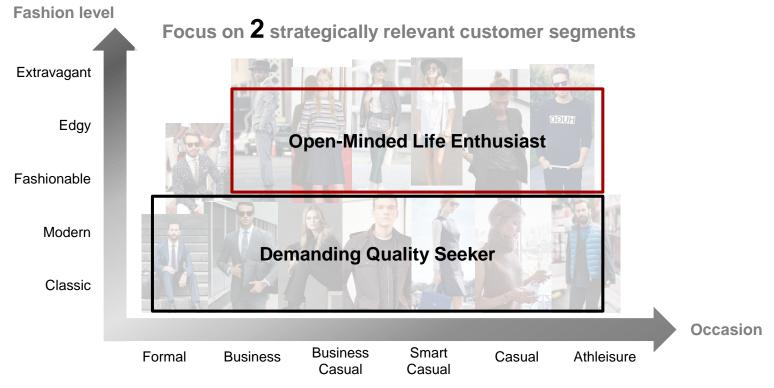
Business Casual Smart Casual

Casual

Athleisure

Roadshow Rhineland // HSBC HUGO BOSS © December 07, 2016

From a product & distribution-led brand portfolio to a customer-centric approach



Demanding Quality Seeker



Attitude	Status-oriented, traditional, rational		
Style	Classic, modern, sophisticated		
Expectations	Top quality, personal assistance		
Shopping	Retail & department stores, online		
Purchase frequency	Low - Medium		
Price per unit	High		

Open-Minded Life Enthusiast



Attitude	Open-minded, individual, spontaneous	
Style	Fashionable, progressive, contemporary	
Expectations	Latest fashion trends, urban atmosphere	
Shopping	Online, mobile, retail & department stores	
Purchase frequency	High	
Price per unit	Medium	

Focus on two clearly positioned brands







TWO brands I TWO brand identities I TWO target customers

Focus on two clearly positioned brands





Two competitive environments

Upper Premium

Premium






BOSS: Impeccably dressed whatever the occasion








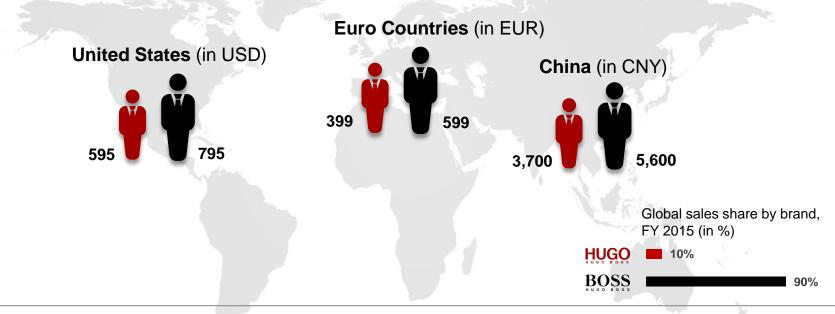
HUGO: Designer clothes at an affordable price





Attractive pricing will contribute to the expansion of HUGO across all regions

Entry price point for suits



► Average HUGO prices are around 30% below BOSS



Our distribution strategy places equal importance on all channels

Wholesale

- Both brands
- Focus on strengthening the core
- Grow online, consolidate offline where necessary



Retail

- Both brands
- Focus on strengthening the core
- Grow online and integrate with offline

Our distribution strategy is solely focused on serving the needs of our customers

Ongoing evolution of the store network





- Selective white space opportunities
- Relocations
- First HUGO pilot stores



Takeovers

- No further major franchise acquisitions planned
- Selective shop-in-shop takeovers in department stores



Renovations

 Renovation of around 100 retail points-of-sale per year



Closures

- Closure of 20 underperforming stores worldwide progressing as planned
- Rightsizing of Chinese store base completed
- Selected shop-in-shop closures/return to partners
- Rental contracts extended on a case-by-case basis

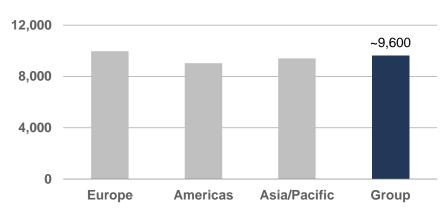
► The pace of expansion in retail space will moderate significantly compared to historic levels

Increasing sales productivity the key focus of retail management

Sales productivity by retail format, FY 2015 (in EUR/m²)

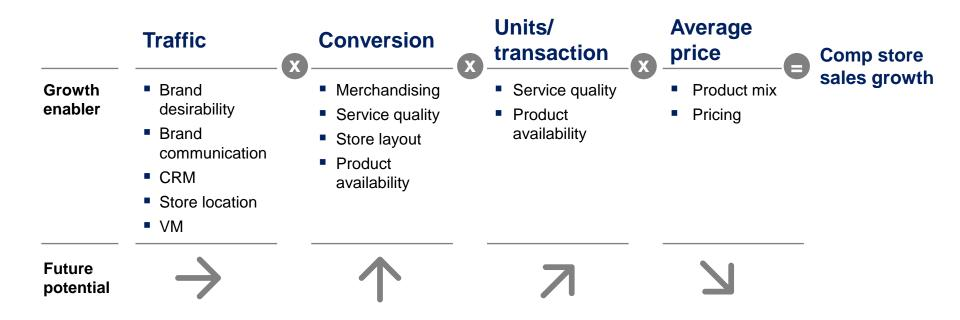


Sales productivity by region, FY 2015 (in EUR/m²)



► Target of increasing the Group's sales productivity by 20% over the next few years

Adjustment of brand and merchandising strategy expected to increase sales volumes



In-store merchandising changes will better balance offerings across price points... Illustration of composition of product assortment in directly operated stores



- Offering of traffic-driving premium price points to be broadened
- Breadth of luxury offerings to be reduced
- Selected high-end luxury products to support desirability of brand through halo effect on rest of product range

...and different wearing occasions



New BOSS pricing architecture clears up historical imbalances



Americas



- ► BOSS prices to remain virtually unchanged
- Around 20% above European levels

Europe



- Single-digit % increase overall
- All Euro countries fully aligned

Asia



- Mid-teens % decline overall
- Max. 30% above European levels

► The effect of BOSS price adjustments will be neutral on a global level



The Group's digital roadmap

Enable the cultural transformation

Set the foundations

- Takeover of website frontend management
- Insourcing of European online fulfilment
- hugoboss.com and app (re)launches
- Omnichannel pilots

Improve performance

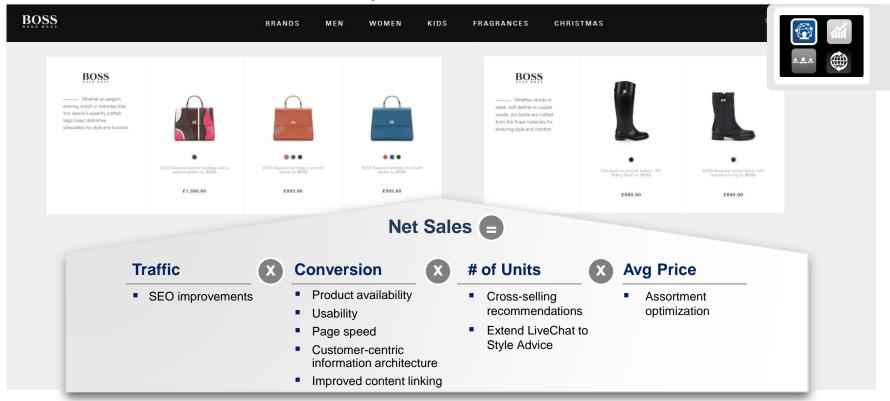
- Rollout of omnichannel services
- Commercial optimization of hugoboss.com and app

Develop the model

- Digitization of existing business model
 - Addition of new business models

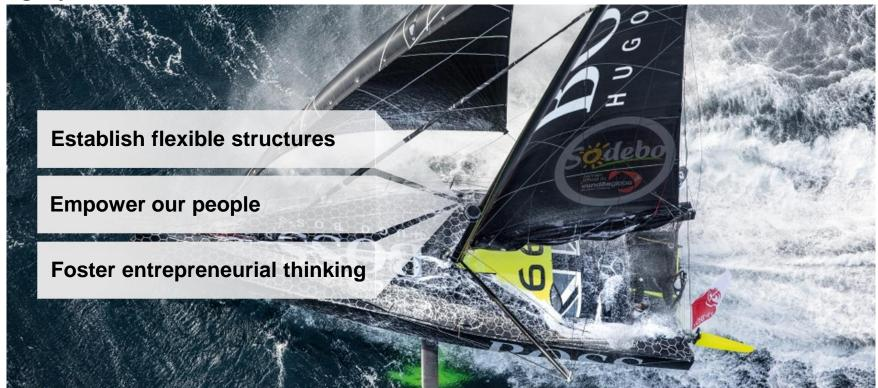
Nov 2016

2017 will be about the commercial optimization of our website





Agility is the basis of innovation



Speed drives commercial success

Replenish sold-out bestsellers in-season

Adjust collection content based on short-term trends

Become more flexible in our approach towards seasons

Demand-driven supply

Supplement the regular collection development process with a fast track concept which reduces the time to market to weeks rather than months

Wrap-Up



HUGO BOSS continues to be focused on profitable and sustainable growth



Low- to mid-single-digit retail comp store sales growth needed to expand operating margin

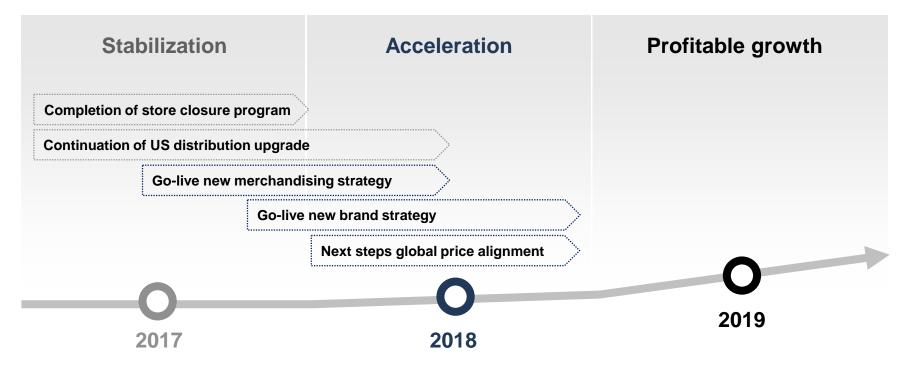
Disciplined cost management will support profitability

Key influencing factors on gross margin and major cost items, medium-term trend as a % sales

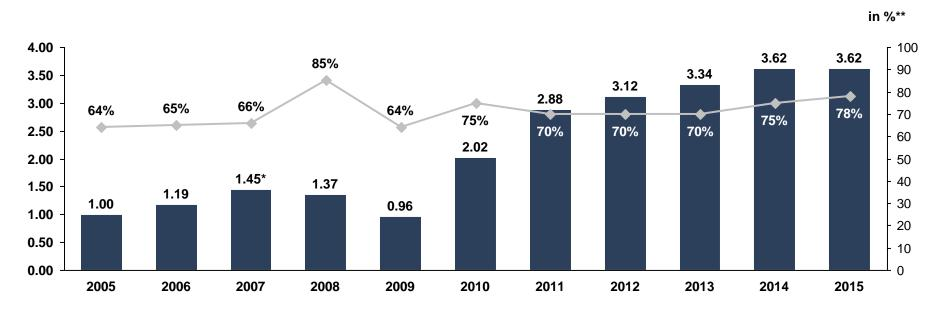
		OPEX		
	Gross profit margin	Retail costs	Marketing & CX ¹	G&A
1	Channel mixReduction of rebatesReduction of collection complexity	Wage cost inflation	Brand investmentsGrowing share of onlineCX investments	IT and digitalWage cost inflation
1	 Quality investments 	Easing rent pressuresGrowing share of online	 Increased effectiveness 	Reduction of organizational complexityStrict overhead cost management
Future trend	\rightarrow	2	7	->

[▶] Group confident to maintain current gross margin level and limit future cost inflation

Our return path to profitable and sustainable growth



Continuously strong free cash flow generation supports shareholder returns



► Group reconfirms dividend policy of paying out between 60% and 80% of net income

^{*}Excluding special dividend of €5.00 per share **As a percentage of net income attributable to shareholders

HUGO BOSS reconfirms sales and profit outlook for 2016

Outlook 2016

Sales (currency adjusted)	Stable or decline by up to 3%
Gross margin	Stable
EBITDA before special items	Decrease between 17% and 23%
Capex	EUR 160 million to EUR 180 million
Free cash flow	Stable

- Wholesale sales decline of up to 10% to weigh on Group sales performance
- Greater benefit from cost savings supports earnings and free cash flow outlook



2016 - A year of change



Financial Calender 2017

Date	Event	
March 9, 2017	Press and Analysts' Conference	
May 3, 2017	Publication of the First Quarter Results	
May 23, 2017	Annual Shareholders' Meeting	
August 2, 2017	Publication of the First Half Year Report	
November 2, 2017	Publication of the Nine Months Results	



Dennis Weber, CFA Head of Investor Relations

Phone: +49 (0) 7123 94 - 86267

E-Mail: Dennis_Weber@hugoboss.com

Frank Böhme Investor Relations Manager

Phone: +49 (0) 7123 94 - 87581

E-Mail: Frank_Boehme@hugoboss.com



Forward looking statements contain risks

This document contains forward-looking statements that reflect management's current views with respect to future events. The words "anticipate ", "assume ", "believe", "estimate", "expect", "intend", "may", "plan", "project", "should", and similar expressions identify forward-looking statements. Such statements are subject to risks and uncertainties. If any of these or other risks and uncertainties occur, or if the assumptions underlying any of these statements prove incorrect, then actual results may be materially different from those expressed or implied by such statements. We do not intend or assume any obligation to update any forward-looking statement, which speaks only as of the date on which it is made.



HUGO BOSS